CUSTOM SNOWBOARD BIB LBS600 REQUEST FORM Today's Date: **Contact Name: Phone Number: Email Address:**

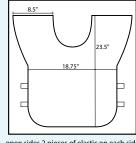
Date You Need Them By:	
Quantity:	

World Cup Supply, Inc. will generate a mock-up according to your specifications for each order at no charge. To fine tune the design to your liking we then allow for two rounds of revisions which is usually sufficient to bring the design phase to conclusion. Additional customer requests for revisions after the two rounds will be provided at \$50.00 each

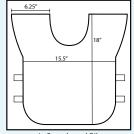
Sizing Guidelines:

Our Snowboard Bibs are offered in three sizes, with or without a white bias (trim) around the arms/neck openings.

> No Bias With Bias



open sides 2 pieces of elastic on each side connecting the front to the back 1" wide elastic 5 5" between the front and back of the bib

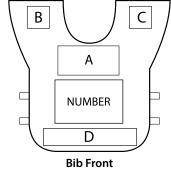


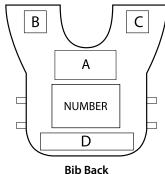
Jr. Snowboard Bib open sides 2 pieces of elastic on each side connecting the front to the back 1" wide elastic 4.5" between the front and back of the bib

Check the sizes you are interested in:

Design Description: Enter as much detail as possible in the box below about the design you would like to see for your Snowboard Bib - include colors, logo placement, etc. Individual names may be included on the bibs at no extra cost. Once completed please email this Mockup Request pdf and any necessary logos in vector format (AI, EPS, PDF) to info@worldcupsupply.com

Logo Prominence

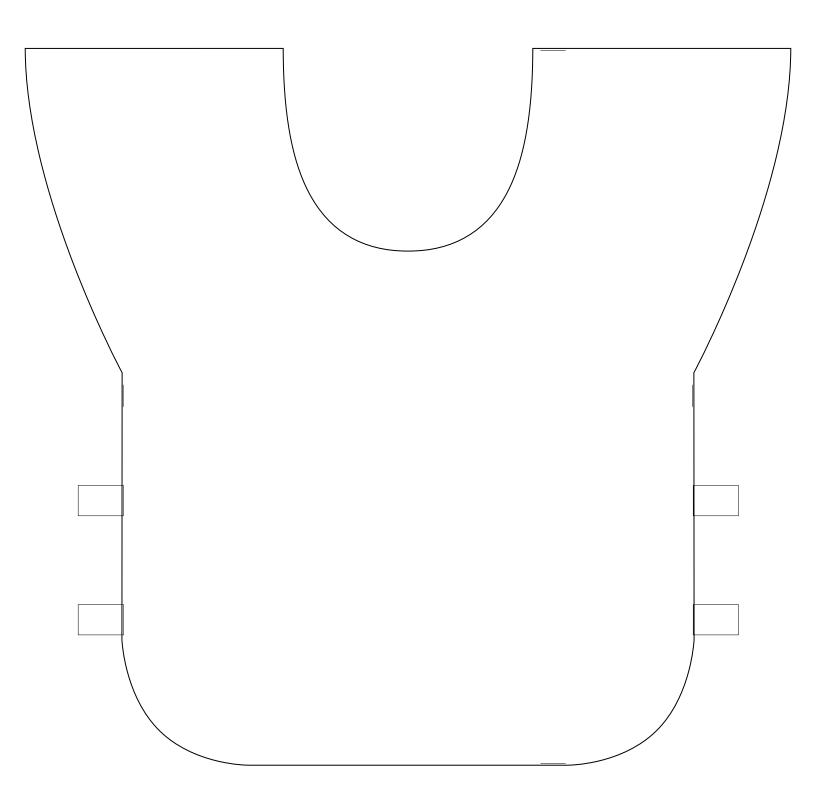




А	
В	
c	
D	

Once completed, email this MockUp Request to: info@worldcupsupply.com

Please allow three weeks for production time after approval of the mock-up. Once the mock-up is approved by you we require 100% deposit before we can queue the order into production. At that time your shipping address and shipping phone number will need to be verified. Some rush orders may be accepted depending on the production schedule. 10 business days or less may result in a 25% rush fee. 5 business days or less may result in a 50% rush fee.





The above template may be used to mock up your bib design ideas.